2550 Gray Falls Dr., Suite#128, Houston, TX, 77077 USA TEL: 1-281-870-8822 EMAIL: Sales@DynamicEng.com

#### **Features and Benefits**

Frequency range: 10MHz Supply voltage: 3.3V Current: 7mA Max.

Output waveform: Clipped Sine

Frequency stability vs. temperature: ±0.2PPM

Aging: ±1PPM per year

Phase noise: -152dBc/Hz@100KHz: Operating temperature: -20°C to +70°C

Size: 5x3.2x1.7 mm

#### **Typical Applications**

Portable Wireless Communications Mobile Test Equipment Radio SATCOM System

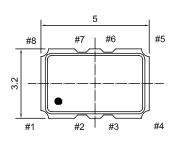
#### **Description**

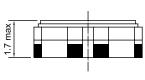
TCXO5300BT-HS-10MHz\_CS-1332 is the high stability and low phase noise small size TCXO. It can be widely used in the portable communication devise.

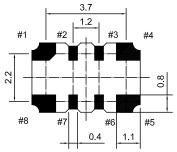
## **Mechanical Drawing & Pin Connections**

Drawing No:

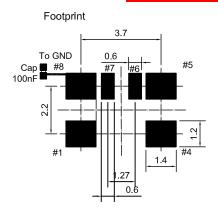
MD150017-8







Unit in mm 1mm = 0.0394 inches



#### **Pin Function**

#1	Vc(EFC)*				
#2	N.C. or GND				
#3	N.C. or GND				
#4	GND				
#5	Output				
#6	Tri-state or N.C.				
#7	N.C.				
#8	Vcc				

<sup>\*</sup>For control voltage version

# Dynamic Engineers Inc.

2550 Gray Falls Dr., Suite#128, Houston, TX, 77077 USA TEL: 1-281-870-8822 EMAIL: Sales@DynamicEng.com

# TCXO5300BT-HS-10MHz\_CS-1332 High Stability and Low Phase Noise TCXO

### **Specifications**

Oscillator	Com	Condition	Value			Unit	Note	
Specification	Sym	Condition	Min.	Тур.	Max.			
Operational Frequency	$f_0$			10		MHz		
RF Output								
Output Waveform			Clipped sine					
Output Level			0.8			Vp-p		
Output Load			10K//10pF					
Tri-state function		PIN#6 high or open	Pin#5 oscillation					
		PIN#6 low or GND	Pin#5 high impedance					
Power Supply								
Voltage	$V_{cc}$	±5%		3.3		V		
Current					7	mA		
Frequency Control								
Control Voltage Range			0.5	1.5	2.5	V		
Tuning Range		Positive slope	±5			ppm		
EFC input impedance			100			Kohm		
Frequency Stability								
Tolerance		@+25°C			1.0	ppm		
Versus Temperature								
Reference to					±0.2	ppm		
(FMAX+FMIN)/2								
Versus Aging@+40°C		1 <sup>st</sup> year			±1.0	ppm		
G-sensitivity		Per axis			2.0	ppb/g		
Phase noise (typ.)		10 Hz		-83		dBc/Hz	For 40MHz	
		100 Hz		-110				
		1 KHz		-135				
		10 KHz		-148				
		100 KHz		-152				
<b>Environmental Condition</b>								
Operating temperature range		-20°C to +70 °C						
Storage temperature range		-55°C to +110 °C						
Reflow Profiles as per IPC/JEDEC J-STD-020C		≤260°C over 10 sec. Max.						

Note: Unless otherwise specified conditions are @+25 °C