

Dynamic Engineers Inc.

2550 Gray Falls Dr., Suite#128, Houston, TX, 77077 TEL: 1-281-870-8822 EMAIL: Sales@DynamicEng.com

Features and Benefits

Low phase noise Linear tuning characteristics Low pushing / Low pulling Aqueous washable

Typical Applications

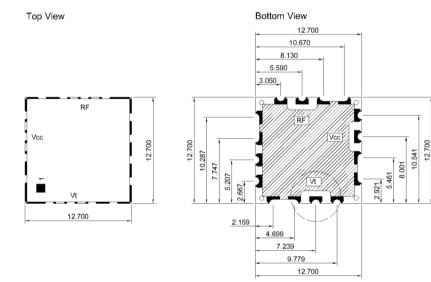
SATCOM Point -to-Point Receiver Radio **Test Equipment** MMDS WiMax Radar

Specifications

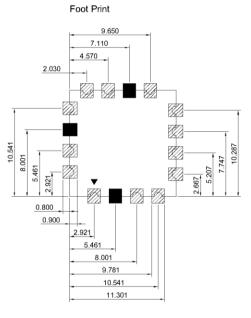
Parameter		Units	Min.	Typical	Max.
Operating Frequency Range		MHz	1600		2000
Output Power		dBm		6	
Phase Noise	@10kHz offset	dBc/Hz		-100	
Tuning Voltage (Vt)		Vdc		1.3-13	
Tuning Voltage Sensitivity (Kv)		MHz/V		50	
2nd Harmonic Suppression		dBc		-10	
Power Supply	Voltage	Vdc		5	
(Vcc)	Current	mA		16	
Operating Temp. Range		°C	-40		+85

Mechanical Drawing & Pin Connections

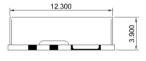
Drawing No:

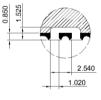


MD140084-1



Side View





Pin Connections Vt RFOUT Vcc GND Others Unit : mm

1

Dynamic Engineers reserves the right to make changes to the company datasheet(s) along with other information contained inside; such as data tables and graphs without notification to potential customers who may have earlier revisions in their possession.