

Dynamic Engineers Inc.

2550 Gray Falls Dr., Suite#128, Houston, TX, 77077 TEL: 1-281-870-8822 EMAIL: Sales@DynamicEng.com

Features and Benefits

Low phase noise Linear tuning characteristics Low pushing / Low pulling Aqueous washable

Typical Applications

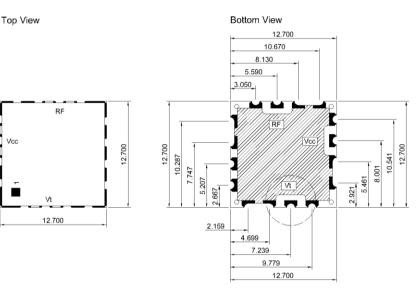
SATCOM Point -to-Point Receiver Radio **Test Equipment** MMDS WiMax Radar

Specifications

Parameter		Units	Min.	Typical	Max.
Operating Frequency Range		MHz	2750		2750
Output Power		dBm		6	
Phase Noise	@10kHz offset	dBc/Hz		-120	
Tuning Voltage (Vt)		Vdc		0.5-4.5	
Tuning Voltage Sensitivity (Kv)		MHz/V		7	
2nd Harmonic Suppression		dBc		-15	
Power Supply	Voltage	Vdc		8	
(Vcc)	Current	mA		27	
Operating Temp. Range		C°	-40		+85

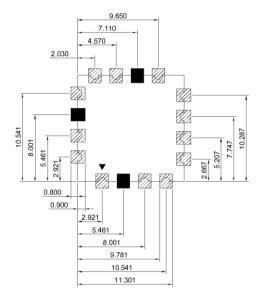
Mechanical Drawing & Pin Connections

Drawing No:



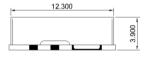
MD140084-1

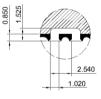
Foot Print





Side View





Dynamic Engineers, Inc

1

Dynamic Engineers reserves the right to make changes to the company datasheet(s) along with other information contained inside; such as data tables and graphs without notification to potential customers who may have earlier revisions in their possession.